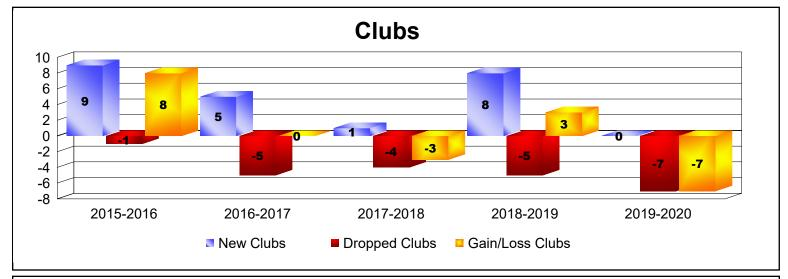
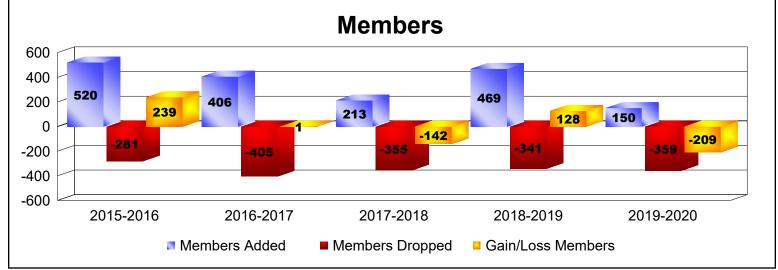
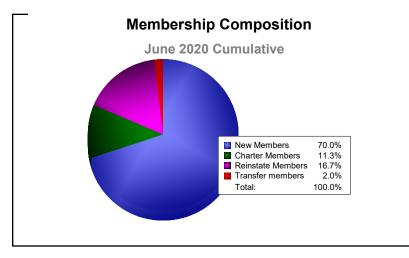
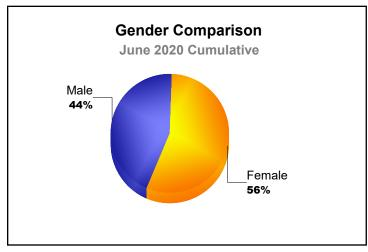
District G 1 As of June 2020 Cumulative

Year	New Clubs	Dropped Clubs	Gain/ Loss Clubs	New Members	Charter Members	Reinstate Members	Transfer Members	Total Member Added	Total Members Dropped	Gain/ Loss Members
2015-2016	9	-1	8	271	236	7	6	520	-281	239
2016-2017	5	-5	0	247	146	7	6	406	-405	1
2017-2018	1	-4	-3	163	27	19	4	213	-355	-142
2018-2019	8	-5	3	224	222	19	4	469	-341	128
2019-2020	0	-7	-7	105	17	25	3	150	-359	-209
Average	5	-4	0	202	130	15	5	352	-348	3









MBR0065 Page 1 of 1 7/7/2020 3:39:35AM